COLLECTION SITE GUIDELINE REVIEW

By signing below, I confirm that I have reviewed the manual effective the date of review and I understand the programs operation and requirements. I am aware of all health and safety requirements with regards to the program, and I understand the acceptance criteria as outlined in these guidelines.

Employee Name	Signature	Date of Review

British Columbia Paint Collection Site Guidelines

2017



DISCLAIMER

The Collection Site Guidelines ("Guidelines") are intended to provide guidance to operators participating as a collection site in the British Columbia Paint Stewardship Program ("PaintRecycle").

The practices described in the Guidelines are not intended to replace any standards, acts or regulations required under Local, Provincial or Federal law; nor are the Guidelines intended to relieve the collection site operator or staff of requirements under the law.

Product Care Association ("PCA") accepts no responsibility and assumes no liability resulting from the incorrect use of information contained in the Guidelines or from the use of this information in any circumstances other than those described.

Forms provided in the Guidelines may not be current due to changes in processes, regulations and procedures. Updates will be provided to your collection site as required and posted on the www.productcare.org website. Please ensure you are using the most updated version.

The collection site is a place of work regulated by the Worker's Compensation Board of British Columbia ("WorksafeBC"). In addition to the Guidelines, collection sites must comply with all environmental, health and safety regulations to ensure workers are properly trained and equipped for their work and they understand the:

- Hazards they may encounter in their work;
- Safety practices needed to protect themselves from harm; and
- Actions they may need to take in the event of an emergency, such as a spill or fire.

Products handled under the PaintRecycle Program are dangerous goods. The handling, offering for transport or transportation of dangerous goods is regulated under the Transportation of Dangerous Goods (TDG) Regulations. Some or all parts of the regulations may apply to your operations. Further information should be provided by your supervisor.

Further information about environmental requirements can be obtained from your local BC MOE office. Further information about workplace safety can be obtained from your local WorksafeBC office.

QUICK REFERENCE SHEET

Contact Information

Product Care Association

Toll Free in BC: 1.888.772.9772 Lower Mainland: 604.592.2972 Email: bcopspaint@productcare.org

Shipment Requests

Toll-free in BC: 1.888.772.9772 Lower Mainland: 604.592.2972 x355 Email: bcdispatchpaint@productcare.org

Ordering Communication Materials

Phone: 1-888-772-9772 Fax: 604.592.2982

Website: http://www.productcare.org/promotional-materials/

In Event of a Spill

Phone (Product Care Association): 1.888.772.9772 (24 hours) – Ext 213 (Operations Manager)

Recycling Council of BC Hotline

Toll Free in BC: 1.800.667.4321

Lower Mainland: 604-Recycle or 604.732.9253

Email: hotline@rcbc.ca

Important Information

Websites:

<u>www.productcare.org</u> (for service providers) <u>www.ReGeneration.ca</u> (for consumers)

Important Forms

The Guidelines include several important forms to use and photocopy as needed:

- Paint ReUse (formerly Paint Exchange) Form (see Appendix A)
- BC Paint Monthly Inspection Form (see Appendix B)
- Emergency and/or Incident Report Form (see Appendix C)
- BC Paint Collection Site Guidelines Quiz (see Appendix D)
- BC Paint Collection Site Guidelines Answers (see Appendix D)
- BC Paint Collection Site Notification Form (see Appendix E)
- BC Paint Pickup Request Form (see Appendix H)

Keep Important Records On Hand

The following records must be kept in a secure location so they can be produced when requested by a Product Care representative or a regulatory compliance officer:

- Bills of lading
- Monthly inspection forms
- Emergency and/or incident reports
- Training records
- Paint ReUse Liability Forms



NOTE: Keep these records for a minimum of two years

CONTENTS

Q	UICK REFERE	NCE SHEET	2
	Contact Info	rmation	2
	•	formation	
LI	IST OF ABBRE	VIATIONS	4
G	LOSSARY OF	TERMS	4
1	PAINTREC	YCLE PROGRAM	5
2	RESOURC	ES	6
	2.1 Regu	lations	6
		s and Records	
3	RESPONSI	BILITIES	7
		ction Site Operator	
		ction Site Employee	
4		ON SITE SET-UP	
		ss to the Collection Site	
		ge Space Requirements	
		lies	
		munication Materials and Collection Site Signagerity & Access	
5		O AND NOT ACCEPTED PRODUCTS	
,		ucts We Accept	
		ucts Not Accepted	
6		ON SITE OPERATIONS	
		ving and Handling Products from Consumers	
		ng Products	
	6.3 Shipp	ping and Transport	23
		Re-Use Program	
	•	pleting the Monthly Inspection Form	
_		h & Safety Hazards	
7		CIES	
		gency Planning	
		gency Training	
		ng with a Spill	
8		PCA'S REPRESENTATIVE	
	PPENDIX A.	PAINT REUSE FORM	
	APPENDIX B.	MONTHLY INSPECTION FORM	
	APPENDIX C.	EMERGENCY AND/OR INCIDENT REPORT FORM	
	APPENDIX D.	BC PAINT COLLECTION SITE GUIDELINES QUIZ	
	PPENDIX E.	BC PAINT COLLECTION SITE NOTIFICATION FORM	
	PPENDIX F.	NON-PROGRAM PAINT IDENTIFICATION	
Α	PPENDIX G.	PAINT ACCEPTANCE FLOW CHART	
Α	PPENDIX H.	PAINT PICKUP SHEET	77

LIST OF ABBREVIATIONS

ВС	British Columbia
BCG	BC Generator Number
BOL	Bill of Lading
GHS	Global Harmonization System (formerly WHMIS)
HHW	Household Hazardous Waste
HWR	Hazardous Waste Regulation
MOE	Ministry of the Environment
NP	Non-Program
PCA	Product Care Association
PPE	Personal Protective Equipment
TDG	Transportation of Dangerous Goods
WHMIS	Workplace Hazardous Materials Information System

GLOSSARY OF TERMS

Program Products	Products accepted at collection sites operating under an agreement with PCA
Guidelines	Collection Site Guidelines (FKA Depot Manual)
Program	BC Paint Stewardship Program

1 PAINTRECYCLE PROGRAM

Product Care Association of Canada ("PCA") manages the Paint and Household Hazardous Waste Stewardship Program in British Columbia, which operates under the name "PaintRecycle". PaintRecycle is a way for consumers to return leftover household paints through local collection sites. PaintRecycle is the consumer-facing brand PCA created for the paint and household hazardous waste (HHW) recycling program. Although the term is used for both Paint collection and HHW collection, these Guidelines only provide information for the paint collection side of PaintRecycle.

PCA is a federally incorporated; not-for-profit product stewardship association formed in response to stewardship regulations and is governed by a multi-sector industry board of directors.

The products collected through PaintRecycle are those included within BC's *Recycling Regulation* (BC Reg. 449/2004 as amended) ("Regulation") under the Province's *Environmental Management Act*. This is **NOT** a government-run program.

PCA encourages consumers to do their part in protecting our environment by using the following practices (B.U.D.S):

- **B**uy only the amount of paint needed for the job.
- Use up all paint or give leftovers to friends or neighbours who can use them.
- **D**ispose of leftover paint containers safely and responsibly at a PaintRecycle collection site.
- Store paint products safely for future use in properly sealed original containers.

PaintRecycle is funded by Environmental Handling Fees (also referred to as EHF or Eco-Fees), and therefore products where an Eco-Fee has not been paid are not acceptable in our program. This program is:

- Not meant for commercial or industrial products, except aerosol paint.
- Not meant for Non-Household Paint products (for example roofing products, etc.).
- Meant for POST-CONSUMER products ONLY (no materials that are returned to stores or not yet sold).

Additional Information Contact

For more information regarding the Program, or if you have any questions after reading the Guidelines, please contact:

Operations Manager Product Care Association

Tel: 604.592.2972 or Toll-Free 1-888-772-9772 x213

Fax: 604.592.2982

Email: OM@productcare.org

2 RESOURCES

2.1 Regulations

Collection sites must adhere to all legal requirements. The following is a list of applicable regulations.

Federal Transportation of Dangerous Goods Act/Transportation of Dangerous Goods Regulation: Federal Transportation of Dangerous Goods Regulations (TDG Regulations) applies to all dangerous goods transported from collection sites. The collection site operator must sign the Manifest/Movement Document provided by the transporter and keep their copy at the collection site for 2 years.

BC Environmental Management Act/Recycling Regulation: This regulation sets out the obligations for stewardship programs in the province, including requirements for collection sites that service the Program. For further information refer to the regulations at http://www.bclaws.ca/Recon/document/ID/freeside/449 2004.

BC Environmental Management Act/Hazardous Waste Regulation: HHW Collection Sites are considered to be Hazardous Waste Disposal Facilities pursuant to *BC Environmental Management Act* and therefore requires sites to be registered in the province. PCA can assist in registering your site or amending an existing registration. For more information refer to http://www.bclaws.ca/Recon/document/ID/freeside/63 88 00.

2.2 Forms and Records

Registration as a Hazardous Waste Generator: Collection sites must be registered as a Hazardous Waste Generator with the BC MOE by obtaining a *BC Waste Generator Number (BCG) number*. PCA can assist collection sites in completing this registration.

Bill of Lading (BoL): Every shipment of HHW from a collection site must be accompanied by a BoL. The PCA Service Provider will supply a pre-filled BoL for every shipment from a collection site. An example of a BoL is illustrated in Figure 9 and should be kept by the collection site for a minimum of two years per regulatory requirements.

Monthly Collection Site Inspection Form: Is to be completed monthly, on or before the 10th of each month, and mailed, emailed or faxed to PCA's Operations Coordinator (contact details are on the form) and is illustrated in Appendix B.

3 RESPONSIBILITIES

3.1 Collection Site Operator

As the operator of a collection site, you are responsible for ensuring that:

- The requirements described in the Guidelines are applied correctly at the collection site.
- Employees have read the Guidelines and successfully completed the BC Paint Collection Site Guidelines Quiz (see Appendix D) to demonstrate they know the practices they must follow.
- Report to PCA, any faulty equipment belonging to PCA or any damage to PCA's equipment

Change of Collection Site Information

Collection sites must provide PCA written notice a minimum of 30 days in advance of any changes to operating hours, location, ownership, etc. See Appendix E for the Collection Site Notification Form.

3.2 Collection Site Employee

All collection site employees are responsible for ensuring their work is performed correctly. Employees must:

- Take part in any instruction or training offered.
- Have read the Guidelines and successfully completed the guiz.
- Be aware of and apply the work practices and requirements described in the Guidelines correctly.
- Report any condition to their supervisor and/or collection site operator that may be dangerous.

4 COLLECTION SITE SET-UP

4.1 Access to the Collection Site

The collection site must be open for the public during regular business hours to return leftover products. PCA provides signage showing hours of operation. Please see section 4.4 for more details regarding this signage.

4.2 Storage Space Requirements

Paint Products

The storage area must have a minimum of two tubskids (two 4'x4'squares) for storing products. All accepted program non-aerosol paints are placed in one tubskid. Tubskids for collecting paint can be stored inside or outside in a secure (fenced) area.

Aerosol Paint Products

All aerosol paints, including automotive and industrial paints, are placed in the "AEROSOLS" tubskid or drum. Tubskids or drums for collecting paint aerosols can be stored inside or outside in a secure (fenced) area.

4.3 Supplies

Important Forms

The Guidelines includes several important forms to use and photocopy as needed:

- Emergency and/or Incident Report Form (see Appendix C)
- BC Paint Monthly Inspection Form (see Appendix B)
- BC Paint Collection Site Guidelines Quiz (see Appendix D)
- Paint ReUse Form (formerly Paint Exchange) (see Appendix A)
- Collection Site Notification Form (see Appendix E)

Collection Materials

PCA supplies the collection site with the following equipment:

- Storage containers
 - o Tubskids
 - Drums (these may be provided for the collection of paint aerosols)
- Safety equipment

FIGURE 1: TUBSKID CONTAINER AND UN RATED DRUM



Tubskid



Drum



UN drum stamp on side



UN drum stamp on bottom

FIGURE 2: SAFETY EQUIPMENT



Spill Kit

IMPORTANT:

- All equipment remains the property of PCA and must be returned upon closure of the collection site.
- Report any equipment damaged or service requirements.
- Approval is required for equipment maintenance.
- Only use equipment provided by the program for the program.
- PCA provided equipment is NOT to be used for any other reason



NOTE: PCA does <u>NOT</u> provide personal protective gear that may be required by WorksafeBC safety regulations for your place of work, such as protective clothing, safety shoes, hard hats or special equipment that may be needed in a fire or other emergency.

4.4 Communication Materials and Collection Site Signage

Ordering Communication Materials

Communication materials may be obtained by phone (-888-772-9772) or fax (604.592.2982) or through our website at http://www.productcare.org/promotional-materials/. If ordering online, choose your province and program when ordering information materials and they will be shipped to you.

PCA provides the following communications materials*:

- Main entrance sign
- Collection area sign
- Rack cards

Main Entrance Sign

The main entrance sign includes the collection site hours of operation, Product Care emergency contact number and a warning that abandonment of materials is prohibited.

The sign must be placed in a highly visible location at the entry of the collection site to allow the public to locate the collection site (front gates, windows and doors of collection site).



NOTE: This is a **requirement of the BC Hazardous Waste Regulations**.

FIGURE 3: MAIN ENTRANCE SIGN

(a) PaintRecycle Colle	ection Site
HOURS OF OPER	ATION:
MONDAY:	
TUESDAY:	
WEDNESDAY:	
THURSDAY:	
FRIDAY:	
SATURDAY:	
SUNDAY:	
EMERGENCY CON PRODUCT CARE ASSO CALL: 1-877-592-29	OCIATION
IT IS STRICTLY PROABANDON MATERISTE. PLEASE VISIOUR REGULAR HOO OPERATION.	IALS AT THIS T US DURING

^{*}Signs and card may be different than pictured in manual due to updates.

Collection Area Sign

The collection area sign indicates that the location is a paint collection site and lists the products that are accepted and not accepted.

The sign must be placed in a highly visible location near the paint collection area.

FIGURE 4: COLLECTION AREA SIGN



Promotional Materials

PCA supplies promotional materials (brochures, rack cards, etc.) containing important information about PaintRecycle and the products that may be returned.

The rack card offers information about PaintRecycle, including a list of accepted products and encourages the consumer to follow the B.U.D Rule: **B**uy what you need, **U**se what you buy, **D**rop off any leftovers for recycling.

Containers to hold these rack cards are also available and can be requested when ordering rack cards.

FIGURE 5: RACK CARD FRONT (LEFT) AND BACK (RIGHT)





4.5 Security & Access

When the collection site is closed or not attended, people or animals must be prevented from accessing the site to ensure that stored products are protected from incorrect handling or damage. All collection containers must be either secured inside a locked and fenced enclosure or inside the collection site.



NOTE: Do **NOT** allow public access to the collection area without supervision.

The paint tubskids should be located in an area that is relatively flat, on solid ground, have easy access for staff and trucks for shipment. It is preferred to have the paint tubskids on paved ground.

Abandoned Materials

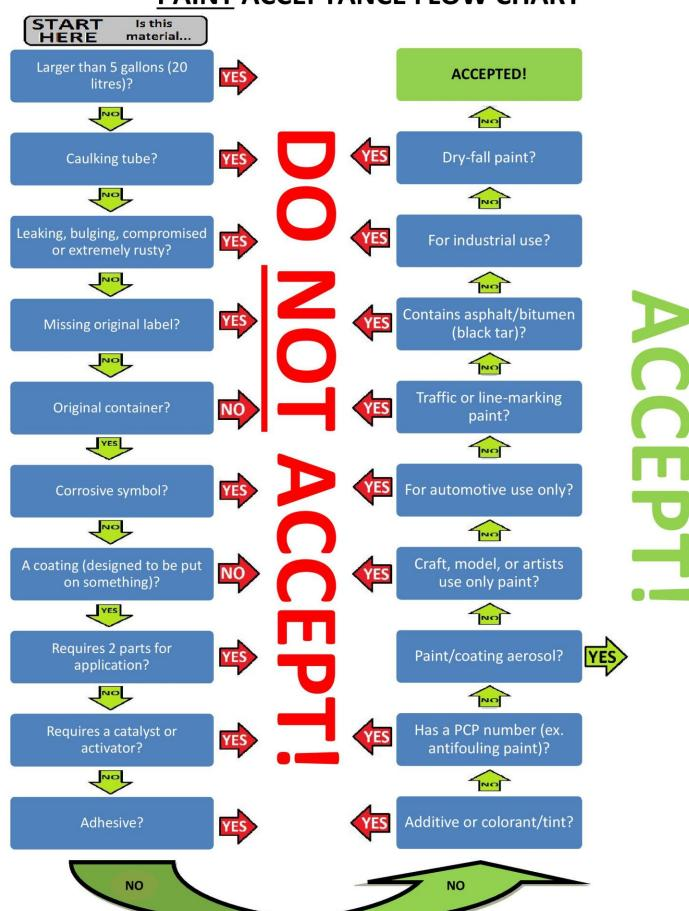
If items are abandoned on-site after hours, take them inside, inspect and sort appropriately. Products not accepted by the program that are abandoned on-site must be disposed of through an appropriate method. For advice on how to manage this material, contact RCBC (Recycling Council of BC) at:

Lower Mainland: 604-732-9253

Toll-free BC: **1.800.667.4321** (outside Lower Mainland)

Fax: 604-683-7255 Email: hotline@rcbc.ca

PAINT ACCEPTANCE FLOW CHART



5 ACCEPTED AND NOT ACCEPTED PRODUCTS

5.1 Paint Products We Accept

Paint products accepted by PaintRecycle are architectural (household) paints and coatings in labeled containers under 25 litres (5 gallons) in size and all aerosol paints (automotive, craft and industrial). There are two main types of architectural paints sold to consumers: latex (water-based, often titled "acrylic") paints and alkyd (oilbased) paints. Both types are accepted by the program regardless of the sheen (gloss, eggshell, matte), or transparency.

ALL containers accepted for collection must:

- Be properly sealed with no leaks.
- In original container for the product.
- Have original, manufacturer labels, clearly identifying their contents.



WARNING: An improperly sealed container poses a fire, health and safety and environmental risk. **NO** containers should be opened on site.

Paint Products Accepted by the Program:

- ✓ Interior and exterior water-based (e.g. latex, acrylic) and oil-based (e.g. alkyd, enamel) architectural paint
- ✓ Deck, porch and floor coating (including elastomeric)
- √ Varnish and urethane (single-component)
- ✓ Concrete and masonry paint
- ✓ Drywall paint
- ✓ Undercoats and primers (e.g. metal, wood, etc.)
- ✓ Stucco paint
- ✓ Marine paint (unless registered under Pest Control Products Act)
- ✓ Wood finishing oil
- ✓ Wood preservatives (unless registered under the Pest Control Products Act)
- ✓ Melamine, metal and anti-rust paint, stain and shellac
- ✓ Swimming pool paint (single-component)
- ✓ Stain blocking paint
- ✓ Textured paint
- ✓ Block fillers and sealers
- √ Wood, masonry, driveway sealer or water repellant (non-tar based or bitumen based)
- ✓ Already empty paint containers

Maximum size: 25 litres (5 gallons)

Paint Aerosols Accepted by the Program:

- ✓ Paint aerosols of all types including automotive, craft and industrial products
- ✓ Empty paint aerosol containers

Maximum size: 680 grams (24 ounces)

5.2 Products Not Accepted as Paint

The following products are **NOT** accepted by the Program:

- Unlabelled containers
- × Brushes, rags and rollers
- ➤ Paint not in their original containers (e.g. glass jars)
- **★** Leaking or improperly sealed paint containers
- Paint containers with poor integrity (e.g. badly rusted, burnt, bulging or leaking)
- Mixed paint (e.g. oil-based with latex)
- **✗** Unidentifiable, unknown or unlabelled products
- × Industrial paint and finishes
- Paints or wood preservatives that are registered as a pesticide under the Pest Control Products Act (has a P.C.P Registration number on the label)
- × Non-aerosol craft paint
- ✗ Automotive paint (non-aerosol)
- × Two-part or component paints containing a catalyst or activator
- ➤ Roofing products (i.e. patch, tar or repair)
- Tar or tar/bitumen-based products
- × Traffic or line marking paint
- **x** Resins, fibre-glass
- ➤ Paint thinner, mineral spirits or solvents
- **x** Deck cleaners
- Colourants and tints
- **x** Caulking compound, epoxies, glues or adhesives
- × Other household chemicals
- × Nitro-cellulose based paints and lacquers
- ✗ Lubricants, oils and antifreeze

See Appendix F for detailed photos of products not accepted by the program.

Additional training is available at our Member Support Page on our website www.productcare.org

It is illegal to send non-accepted product to PCA for Disposal

Shipment Quick Reference Sheet

To Request Pickup:

Phone: Toll-free in BC: 1.888.772.9772 x355
 Lower Mainland: 604.592.2972 x355

• Email: <u>bcdispatchpaint@productcare.org</u>

• Fax: 604-592-2982

When ordering a pick-up please indicate:

Depot name and address

Your name

• Number of containers, product type and container type

o Type: Paint or Aerosol, and if it's a tubskid or a drum

 Any supplies required (Absorbent, spill pads or socks for refilling spill kit, paint exchange or tubskid labels, placards, etc.)

 For collection sites in Northern BC, indicate the tubskid stamp numbers



Preparing collection containers for pickup:

- Tubskids Packed correctly. NOT overfilled, not above the rim, lids must fit tight.
- Write the Depot # and the BOL Number on labels.





- Complete the shipping document, sign and date the BOL.
 - Shipment matches the BOL.
 - o Placards are used.
 - Keep a signed copy of BOL

For shipments that have received a partially pre-filled BOL, collection container labels and placards would have also been sent to your depot.

Make sure that:

- You have enough labels for the products
- That the amounts and types of tubskid match that what is already pre-filled on the BOL.
- If quantities do not match do not ship extra items.
- Label each tubskid. Labels provided
- Give placards to the driver

Product Cal	riant.	7781 Vantage Wa -888-772-9772 Fa	y, Delta,	BC V40	3 1A6 E	BILL OF LA	DING N	0.	904	25
CARRIER Vanguard Bottle Dep	ots Ltd.		PER	MIT NOS	5.					
STREET 1175 Derwent Way			DISF	ATCHE	^R Gavin					_
Delta	PROV B	C PC V3M 5V	9 PHO	NE 604	-520-0333	FAX	604-520-0	363		
CONSIGNOR (FROM) Save the	nlanet. Recycle F	verything denot	100 ON	SIGNEE	(TO) Product Ca	re			1	Ε
STREET 1111 60 avenue		Number			Vantage Way					_
Surrey	PROV B		СПУ				PROV E	3C	PC V4	G LA
PHONE	FAX		PHO	NE 604-	-592-2972		FAX 6	04-59	2-2982	
FROM SHIPPER:										_
NO. OF DESCRIPTION OF PIECES RESIDUAL / ARTICLE	DG UI	N # SHIPPING NA	ME				CLASS	PG	VOL.	UNIT
N/A	NA	NA					NA	NA		n/a
Enter Quantity	200.00	NA 1950 AEROSOLS				Estin	na ate V	NA olu	me	n/a L
Paint (Flash Point <23)	X UN	1263 PAINT					3	п		L
O SHIPPER:		Descr				shippin	g			
O. OF DESCRIPTION OF AR'	TICLE		WT.	UNIT	COMMENTS					
n/a										
n/a										
DRUM, Empty, UN App	roved			Kg						_
Empty Tubskids				Kg						
HOUR NUMBER ANUTEC 1-888-226-88 Dangerous Goods Permit No	332	NO SU 7133 - expiry		RD TYPI	7		QUAN	TITY		
HIPPER	CONSIGN		J. 1911	CARRI		- Is	RIVER NAM	e I	ORIVER	
Save the planet, Recycle Every	120			0.00	ard Bottle Depots	10000	RIVER NAM	IE	JRIVER	NO.
Jame (Please Print)		ease Print)			Please Print)		RAILER			_

Interept sectate must the contents of their consignment at a must an accordance of accordance of the contents of the contents of their consignment of their contents of their



E-mail

Fax

Paint Pickup sheet

604-592-2982

BCdispatchpaint@productcare.org

Phone:			
Toll-free in BC:	1-888-772-9772 x 355		
Lower Mainland:	604-592-2972 x 355		
Today's Date:			
Depot Name:			
Depot Address:			
Depot Phone #:			
Contact Name:			
Product	Amount	Container	tubskid #'s
Paint		Tubskid	
Aerosol		Tubskid/Drum	
Supplies needed:			

6 COLLECTION SITE OPERATIONS

6.1 Receiving and Handling Products from Consumers

Receiving, Examining and Handling Products

- 1. Before accepting a product, examine it to ensure it is:
 - Accepted program product.
 - In its original container and clearly labelled.
 - The container is sealed and leak proof (i.e. not dented such that the lid will not seal, or so rusty that it can easily be punctured).
- 2. If the paint is suitable for the Paint ReUse Program, put it aside for reuse (see section 6.4 on paint reuse). Otherwise, if the container is acceptable, place it in a transfer area.
- 3. At regular intervals, take the products from the transfer area and place them in the correct collection containers.



NOTE: This Program is <u>NOT</u> a self-drop system. Do <u>NOT</u> let consumers place products directly into tubskids. They may choose the wrong collection container, drop off unacceptable items or may pack the products incorrectly.

Drop-Off Volumes

If a customer returns a large number of items that are more than your site can handle:

- 1. Accept what you can manage.
- 2. Ask the customer to return another time with the remainder of the items.
- 3. Direct the customer to contact PCA in the future if they have large numbers of items to return.

If you accept large volumes that hinder your day-to-day collections, PCA cannot guarantee immediate service.



WARNING:

NEVER open a product to see what is inside.

NEVER transfer or pour products on site.

NEVER open a container to verify its contents.

NEVER guess at what is contained inside the container.

Wear appropriate gloves and personal protective equipment when handling products.

Dealing With an Unacceptable Product

DO **NOT** accept unacceptable product.

- 1. Provide the consumer with a PCA rack card.
- 2. Direct the consumer to call the Recycling Council of BC (RCBC) Recycling Hotline for information regarding alternative disposal.

Lower Mainland: 604-732-9253

Toll-free BC: 1.800.667.4321 (outside Lower Mainland)

Fax: 604-683-7255 Email: hotline@rcbc.ca

6.2 Storing Products

Paint products must be stored safely to ensure that containers are not knocked over, spilled or create a risk of fire.

Rules for packing tubskids:

- Pack all products with the lids upright so they do not leak or spill.
- When packing tubskids, pack heavy items at the bottom with additional smaller products packed on top.
- Do not mix regular paint and aerosol paint cans. Place aerosol paints <u>ONLY</u> into separate collection container (tubskid or drum) designated for aerosol paints.
- Pack the tubskid as tight as possible. This helps to keep containers in place and avoids spillage.
- Never overfill a tubskid. Make sure the lid sits flat on top.
- Always keep lids on tubskids to protect the contents from rain and snow.



IMPORTANT: All paint products must be stored in the correct tubskids at the end of each business day.

FIGURE 6: CORRECTLY PACKED TUBSKIDS





6.3 Shipping and Transport

Requesting a Shipment

Shipments should be ordered when:

- Half of the tubskids on your site are full
- The aerosol tubskid or drum is three-quarters full

To request a pickup:

• Phone:

Toll-free in BC: 1.888.772.9772 x355Lower Mainland: 604.592.2972 x355

Email: bcdispatchpaint@productcare.org

• Fax: 604-592-2982

When ordering a shipment for pick-up please indicate:

- Your collection site name and address
- Your name
- Number and type of collection containers (tubskid or drum)
- Number and type of product (paint and/or aerosol)
- Any supplies required (spill pads or socks for refilling spill kit, paint exchange and/or tubskid labels, placards, etc.)
- For collection sites in Northern BC, provide the numbers stamped on the tubskids (tubskid numbers) and the product contained in these tubskids

Depending on your location, allow up to 7 business days for a pick-up.

It is important to contact PCA for a pick-up prior to filling all your empty collection containers. If you do not have any empty collection containers remaining to receive acceptable products, you must discontinue accepting products until empty collection containers arrive. Explain to the public that this is for environmental and safety reasons and that they can return at a later date with their products. Continuing to accept products after all your tubskids or drums are full and storing the products on the ground or elsewhere increases the potential for spills, which in turn increases environmental risk and safety concerns. The depot may incur a severe penalty should a spill occur or risk of closure.

Preparing Tubskids for Removal

Complete the following steps when preparing collection containers for pickup:

- Pack tubskids following the directions in 6.2 of the Guidelines.
- Keep the loading area clear.





FIGURE 7: LABELS

FIGURE 8: LABEL PLACEMENT AND INFORMATION

- Write the depot number and the BoL number on hazardous (tubskid) labels.
 - This information can be found on the BOL that is either provided by PCA prior to the pick up or provided by the driver at the time of pickup. More information on documentation is provided below.
- Complete the labels for paint (Class 3) or aerosols (Class 2.1), per requirements (see below) and place on the appropriate collection containers for shipping (see Figure 7).
 - This is a requirement under the *Transportation of Dangerous Goods Regulation*. The labels have the product name on the bottom of them.
- The hazardous (tubskid) label is to be placed to the left of the tub skid number on the outside of the tubskid.
 - Please see Figure 8 for tubskid label placement.
 - If the label will not stick to the outside of the tub, please use an additional adhesive such as spray glue.
 - Please do not place the tubskid label (or subsidiary label) on the lid or inside the tub, change the size of the labels or cut the labels in half.
 - Under no circumstances should you ship full tub skids without the correct labels.
- Complete the shipping document and sign.
 - By signing the shipping document (bill of lading BoL), you are declaring that the goods shipped are as indicated and the markings on the label are correct. Ensure you understand the statement at the bottom of each BOL you are signing to ensure shipments are compliant with the Transportation of Dangerous Goods Regulations.

<u>NOTE</u>: Do <u>NOT</u> overfill tubskids. Lids must fit tight and be level in order for loads to be properly secured for transport. To ensure this, do not stack products above the rim of the tubskid. If a lid cannot be closed, the transporter will either ask you to put the overflow into a different tubskid or will refuse to accept it.

You may be required to assist the transporter to load and unload. Ensure a forklift (or other loading equipment) is available to assist the transporter.

Documentation & Visual Identification

The following documents are associated with the collection of program products:

- Bill of Lading (BOL): this is the shipping document (see Figure 9)
- Collection container labels (Hazardous Tubskid)
- TDG Placards (see Figure 10)

Figure 9: Bill of Lading

CARRIE	R Vanguard Bottle Depo	ots Ltd.			PERI	UIT NOS	8					
STREE					DISP	ATCHER	Gavin					
CITY	Delta	PRO\	BC BC	PC V3M 5V9	PHO	NE 604-:	520-0333		FAX 604-52	0-0363		
CONSI	CONSIGNOR (FROM) Save the planet, Recycle Everything depot					SIGNEE	(TO) _{Proc}	luct Care				
STREE		Depo					Vantage					_
CITY	Surrey	PROV	ВС	PC	CITY	Delta			PRO	V BC	PC V	4G 1A
PHONE		FAX	20000		PHO	-	592-2972		FAX		92-2982	
FROM S	HIPPER:									A Intelligible		
	DESCRIPTION OF RESIDUAL / ARTICLE	DG	UN#	HIPPING NA	ME				CLAS	S PG	VOL	UNIT
	N/A	1	NA N	IA					NA	NA		n/a
Ent	N/A er Quantity		ng NA	IA				Est	NA imate	NA Volu	me	n/a
	Aerosol Paints	X	JN1950 A	EROSOLS					2.1			L
	Paint (Flash Point <23)	х	UN1263 F	AINT					3	п		L
то ѕніг				Descr				erial shipp	ing			
NO. OF PIECES	DESCRIPTION OF ART	ICLE			WT.	UNIT	COMME	NTS				
	n/a					i i						
	n/a											
	DRUM, Empty, UN Appr	oved				Kg						
	Empty Tubskids					Kg						-
24-HOU CANUT	R NUMBER EC 1-888-226-88	32	PLACAR NO	D REQ.	PLACA	RD TYPE			QL	JANTITY	1	
Dange	rous Goods Permit No	. SU 6811 a	nd SU 71	33 - expiry	late: May	31, 20	19					
SHIPPE Save th	R ne planet, Recycle Everyt		IGNEE ct Care			CARRIE		Depots Ltd.	DRIVER N	IAME	DRIVER	NO.
	Please Print)	-	(Please Pr	int)			lease Pri	ESS D. STRIKE VILLER	TRAILER			
PER.		PER.				PER.			UNIT		PIECES	
DATE	TIME	DATE	П	TIME		DATE		TIMES-START	- AT SITE	Ī	FINISH '	ГІМЕ
have da Dangero	declare that the contents ngerous goods safety ma bus Goods Regulations.	rks properly a										

FIGURE 10: TDG PLACARDS



Class 2.1 placard



Class 3 placard

In most cases the transporter will have the BOL, the required collection container labels, and the placards with them at the time of pick up. As required by the TDG Regulations, make sure that:

- The shipment matches the information found on the BOL.
- The appropriate collection container labels are attached to each shipping container.
- The appropriate placards are supplied to the transporter.

In certain locations, a partially pre-filled BOL, collection container labels and placards are sent by PCA to the collection site operator directly in advance of pick up. If you have received these documents in advance:

- Please confirm you have enough labels for the products you are shipping. Every item being shipped
 must have the appropriate collection container label. If you do not have enough, please contact PCA
 when making your pickup request and advise what products you require.
- Only send the amounts and types of tubskid that are already pre-filled on the BOL. Note that the required placards and weights listed on the BOL are based on the quantities you had advised PCA of when calling in for pick up.
 - If you do not have the quantity available listed on this Bill of Lading, please contact PCA to help determine what quantities will need to be changed. If you have more than the quantity listed, do not ship these extra items. They will need to be put aside and shipped at a later date.
- Label each tubskid with collection container (hazardous tubskid) labels provided.
- Supply the placards provided to the driver for the shipment as per the information on the bill of lading.

In addition, when the transporter picks up the products, you must:

- Provide a signature, date, and time of pick up on the shipping documents.
- Keep a copy of the shipping documents for your records.
 - For collection sites that receive paperwork directly from PCA, fax or email a copy of the signed BOL to PCA.
- If requested, open tubskids for the driver to verify the contents.
- Ensure a staff member is available to handle these requirements to avoid shipping delays.

Document Retention

It is important to keep copies of all documents associated with products collected under the Program. The BOLs are required to provide proof to PCA of products collected and to confirm that the monthly payments are accurate. All documents should be kept for a minimum of two years per regulatory requirements.

6.4 Paint Re-Use Program

The Paint Re-Use program (formerly Paint Exchange) allows consumers to take selected containers of leftover paint from the collection site free of charge.

By signing up for the Paint Program you are also enrolled in representing the Paint Re-Use program. The Paint Re-Use program is a popular initiative that helps to protect the environment while at the same time supporting consumers happy with using leftover paint for their small home projects.

Collection sites are encouraged to provide shelving for reusable, leftover paint. Place shelving in a visible and easily accessible location for customers, but within sight of staff.



Do **NOT** let customers open paint containers.





Examples of Paint Re-Use storage areas

Paint reuse must be supervised at all times to reduce liability, health and safety and environmental risks.



<u>NEVER</u> allow the consumer to take paint from a tubskid or open the cans on site. Most returned cans of paint have been used, so there are almost always markings and labels on the can indicating the colour and type of the paint within.

NEVER provide any other products for paint reuse. Aerosols, pesticides and flammable liquids are **NOT** permitted for reuse.

This program is advertised on the Regeneration.ca website along with your depot information so you will benefit from an increased interest in your location and all the Recycling programs it offers.

As the operator, you are authorized to select paint cans received that appear to be still suitable for reuse and staging them in a well-marked area for consumers to collect them free of charge. Consumers must be made

aware that the paint is on a "AS IS" basis and quality cannot be guaranteed. They must read the Paint Re-Use form prior to signing it.

Paint Containers Suitable for Paint ReUse

- Select paint containers only in good condition with no rust or damage. Do not give away aerosols or non-paint items.
- Select 4 litre containers or larger <u>ONLY</u>.
- Shake container to ensure its contents are still liquid (**NOTE**: Do **NOT** open the container.)
- Select containers that are >50% full (**NOTE**: Do **NOT** open the container).



NEVER Open cans to verify contents.

Paint ReUse Rules:

- Paint is offered on a "AS IS" basis. There is no quality guarantee.
- Do not allow consumers to open any containers.
- Containers may be returned if the consumer does not like the quality or colour.

Procedure for Taking Paint

- 1. Have the consumer read and understand the Paint Re-Use Label orange waiver label before signing the form.
- 2. Have the consumer complete the information required on a paint reuse form (Appendix A):
 - a. Use blue or black, ball-point pen.
 - b. Print your collection site name and full collection site address at the top of the form.
 - c. Have consumer fill in the date, their name, signature and phone number.
 - d. Determine if the paint is latex (water-based) or alkyd (oil-based).
 - e. Record the number of containers taken based on paint type and container size.
 - f. At the end of the page, add up the total number of containers taken.
 - g. Stop writing when all lines are used. Start a new form, even if all the items are for one person.
- 3. Attach an orange paint Re-Use sticker to each can (see Figure 11). It is best to put the label on top of the can (over the lid) so that it doesn't cover the instructions and warnings.

FIGURE 11: PAINT REUSE STICKER IN USE



Waiver Sticker



Waiver Sticker on can

Submitting Forms

Send completed Paint Re-Use forms to PCA via email to BCopspaint@productcare.org or via fax to 604-592-2982 no later than the 10th of the following month. See figure 12 for an example of a completed paint reuse form or appendix A for a blank version.

FIGURE 12: PAINT REUSE FORM (SAMPLE)



6.5 Completing the Monthly Inspection Form

The BC Hazardous Waste Regulation requires a collection site to perform a physical inspection every month. Collection site staff must physically inspect all PaintRecycle equipment, including signs, tubskids and safety supplies such as the spill kit contents. The staff must also check inventory on such items as promotional materials, tubskids, etc. A copy of the monthly inspection form is provided in Appendix B. For additional copies, photocopy the form.

Email the completed form to PCA following the instructions at the top of the form. Forms must be received before the 10^{th} of the following month.

6.6 Health & Safety Hazards



NOTE: If your company/organization has its own Health and Safety Program and Emergency Plan, follow those instructions. This section is only provided as an additional reference.

General safety guidelines for handling paint:

- No smoking near the paint collection and storage area.
- Do NOT open paint containers.
- Do **NOT** accept improperly sealed containers or unknown materials.
- Do **NOT** accept non-program materials.
- Read the label on each container to confirm the product is accepted by the program.
- Follow basic hygienic procedures.
- Follow the procedures outlined in these Guidelines.

Tripping Hazards

Since products must be carried from the customer vehicle to the staging area, and then to the collection containers, pathways must be well lit and kept clear of obstructions.

Lifting Hazards

Removing products from a customer's vehicle and/or staging areas and placing them in collection containers requires bending and lifting. Handling containers incorrectly could result in injury. To reduce the chance of injury, use the following precautions:

- Bring objects near to the body when lifting and do not try to lift at arm's length.
- Bend the knees and keep the back straight.
- Never try to lift more than can be lifted safely. Ask for assistance if needed.

Hazard Symbols

Depending on the type of paint, the label may display warning or hazard symbols. The following are some common product hazard signs found on paint containers:

Poison Hazard



Explosive Hazard

This symbol is a warning that the product could be toxic if you inhale its vapours, if you accidentally swallow it or if it makes contact with your eyes or skin.

Avoid breathing vapours, ingestion and skin contact.



Flammable Hazard

A compressed gas is a product whose contents are under pressure (e.g., an aerosol can).

Do **NOT** throw the container and store the product in appropriate containers. It may be dangerous if the container is accidentally heated, punctured or crushed.



Toxic Hazard



Alkyd (oil-based) paint typically contains flammable or combustible ingredients, which means these materials will ignite and continue to burn if exposed to a flame or source of ignition.

Avoid breathing in fumes, build-up of vapours, open flame, spark or heat, ingestion and skin contact.

This symbol is a warning that the product has other affects that could be toxic over time or with consistent exposure.

Avoid ingestion and skin contact.

Protection from Other Hazards

At the depot, there may be physical hazards such as moving vehicles or objects that could fall and cause an injury. These hazards are different in every depot so it is very important for the operator to identify them and ensure workers are able to take necessary precautions.

First Aid

A first aid program is required in all places of work. First aid requirements are regulated by WorkSafeBC and depend on the type of business and the number of workers present.

7 FMFRGFNCIFS

7.1 Emergency Planning

It is important for the operator and collection site workers to know what actions must be taken in case of a fire or spill. The correct emergency action depends upon the location of the collection site and whether a local fire department is able to respond. Accordingly, please follow your own emergency plan if you already have one and use this as a reference.

7.2 Emergency Training

If collection site workers are given responsibilities in an emergency, they should be instructed in their assigned duties, including the correct use of emergency equipment or emergency procedures. They should also practice the correct response actions on a regular basis. Your local fire department may be able to assist in this training.

7.3 Fire

Every work site should have a fire plan in place. The following are some suggestions for procedures in case of a fire.

- Ensure safety by evacuating the site and moving everyone to a predetermined safe location up wind of the fire.
- Call the fire department.
- If it is safe to do so, use a fire extinguisher to put out the fire.
- Report the fire to the program office at the number shown on the list of Emergency Contacts.
- Complete the Emergency and/or Incident Report form and send it to the program office immediately, when it is safe to do so



NOTE: Your local fire department will be able to assist in recommending fire incident procedures for your site.

7.4 Dealing with a Spill

It is important that all collection site workers know the correct steps to take in the event of a spill where a product is dropped or damaged during handling. Spill response depends on the product type and quantity spilled. A paint spill does not require the same level of action as a gasoline, flammable liquid or pesticide spill.

Spill Kits

PCA provides each collection site with a spill kit to deal with emergency spills of program products. It is the operator's responsibility to ensure the spill kit contains all of the required supplies originally provided and is accessible to collection site staff at all times.

Spill kits come equipped with:

- 1x disposal bag
- 1x spill response mini poster
- 2x 4' universal socks
- 50x oil pads

FIGURE 13: SPILL KIT SUPPLIES



Spill Clean-up

In the event of a spill, take the following steps:

- 1. **CARE:** Ensure personal safety by evaluating the spill or incident. For spills that can be managed by collection site staff, put on appropriate protective gear and secure the area.
- 2. **CONTROL:** Stop the flow by placing the spilling container in a position where the least amount will spill Examples: an open container on its side would be placed upright, placing the leaking container into another container, or placing a spill sock around the container to catch the spill.

3. CLEAN-UP:

- Use the materials in the spill kit to contain and clean up the spill.
- Collect all the spilled material with absorbent and place it in the plastic bag(s), along with any used spill control supplies, contaminated protective clothing and cleaning materials.
- Seal the plastic bag(s) containing the recovered spilled material.
- Label the bag(s) to identify the contents and contaminates and place it in the collection container that the spilled container would have been packed into.
- Remove any contaminated clothing. Wash thoroughly to remove spilled material from your hands or body.
- Replace any used spill control supplies. Additional replacement supplies can be ordered from PCA (indicate so on your Incident Report form).

4. **REPORT:**

- Report all spills where the spill kit supplies are used, and all other incidents involving program materials or program equipment, to PCA at 1.888.772.9772 (24 hours).
- After reporting the incident, complete the Emergency and/or Incident Report Form with all the details of the spill (0) and send it to PCA immediately:

Fax: 604.592.2982

Email: BCopspaint@productcare.org

• According to the provincial Hazardous Waste Regulations, spills of the following sizes must also be reported to the Provincial Emergency Program at 1-800-663-3456 or 604-387-5956.

Alkyd paint, flammable liquids or gasoline	100L
Pesticides	5kg

NOTE: Large spills, chemical reactions or fires should be handled by qualified professionals. Do not attempt to respond to such incidents. Follow the collection site emergency response procedure.



NOTE: If the spill escapes containment and/or reaches waterways, treat it as a large spill.

NOTE: Your local fire department is trained in handling dangerous goods incidents. We strongly suggest developing a response plan with their cooperation.

Replacement supplies can be requested for free from PCA in three ways:

- When you call for pickup
- On your monthly inspection form
- On the incident report form

PCA charges for replacing lost or misused spill kits and/or supplies that are lost or used for non-PCA tasks. Replacement supplies are only free if incident report forms have been provided to indicate appropriate spill kit use.

8 VISITS BY PCA'S REPRESENTATIVE

PCA representatives may visit your location. Please assist the representative by having your records readily available. These visits are also a valuable opportunity to discuss any concerns or questions you may have about the Program. If between visits and you have any concerns or questions, please contact PCA rather than waiting until a PCA rep comes to visit.





MONTHLY PAINT EXCHANGE FORM

7781 Vantage Way, Delta, BC V4G 1A6

product (the "Product") received bors and contractors of the Paint E	by me today is offered as part of a free "Paint Exchange (collectively the "Sponsors") make NO	oot Name and Address (Full Mailing		IT CARI	EFULLY	(
product (the "Product") received book and contractors of the Paint E	Depot Owner/Operator – Deport Owner/Operator – Deport of a free "Paint Exchange (collectively the "Sponsors") make N C		Address)			
product (the "Product") received book and contractors of the Paint E	Depot Owner/Operator – Deport Owner/Operator – Deport of a free "Paint Exchange (collectively the "Sponsors") make N C		Address)			
ors and contractors of the Paint E DRIGINS OF THE PRODUCT OF	exchange (collectively the "Sponsors") make NC	change". I also acknowledge that I				
the first feet and the state of		D REPRESENTATION OR WARRA ANY PURPOSE.	NTY AS TO TH	IE MĖRCHANT	ABILITY, QUA	LITY,
In consideration for the Product, ning this release, I am <u>waiving</u> all	the Product has not been inspected by any of I <u>release</u> the Sponsors from all claims, damage legal rights against the Sponsors in relation to to cludes the Product Care's members, officers, di	s, losses, causes of action, or action the acceptance and use of the Production	ns arising from t uct.	the receipt and/	or use of the P	roduct.
at if I have any reason to suspect	that the Product has been altered in any way o	that the contents are not represent		al label informa	tion, I should n	ot use th
NAME: SIGNATURE: PHONE NUMBER: (Please Print) (Confirming Release of Liability) (Please Print)	LATEX Container Size		ALKYD (OIL) Container Size			
ease Print)	(Confirming Release of Liability)	(Please Print)	5 GAL	1 GAL	5 GAL	1 G/
		CONTAINER TOTALS:				
	at if I have any reason to suspect y return it to any Product Care Au	at if I have any reason to suspect that the Product has been altered in any way or y return it to any Product Care Authorized Paint Collection Depot in my area with SIGNATURE:	the Care" as used in this release includes the Product Care's members, officers, directors, employees, agents and contact if I have any reason to suspect that the Product has been altered in any way or that the contents are not represently return it to any Product Care Authorized Paint Collection Depot in my area without charge. SIGNATURE: (Confirming Release of Liability) PHONE NUMBER: (Please Print)	at if I have any reason to suspect that the Product has been altered in any way or that the contents are not represented by the origin y return it to any Product Care Authorized Paint Collection Depot in my area without charge. SIGNATURE: (Confirming Release of Liability) PHONE NUMBER: (Please Print) Contair 5 GAL	at if I have any reason to suspect that the Product Care's members, officers, directors, employees, agents and contractors. at if I have any reason to suspect that the Product has been altered in any way or that the contents are not represented by the original label informaty return it to any Product Care Authorized Paint Collection Depot in my area without charge. SIGNATURE: (Confirming Release of Liability) PHONE NUMBER: (Please Print) LATEX Container Size 5 GAL 1 GAL	at if I have any reason to suspect that the Product has been altered in any way or that the contents are not represented by the original label information, I should not yreturn it to any Product Care Authorized Paint Collection Depot in my area without charge. ME: SIGNATURE: (Confirming Release of Liability) PHONE NUMBER: (Confirming Release of Liability) PHONE NUMBER: (Please Print) LATEX Container Size 5 GAL 1 GAL 5 GAL





BC PAINT MONTHLY COLLECTION SITE INSPECTION FORM

MONTH	YEAR	
SEND CON	IPLETED FORM AT MONTH END TO:	
Email: Fax: Mail:	bcopspaint@productcare.org 604.592.2982 7781 Vantage Way Delta, BC V4G 1A6 rk each box – check (✓) if ok or cross (X)	if attention needed
Numb	er of tubskids (T) and drums (D) on site: Paint Aerosol	Spill kit complete and ready for use
	Paint Aerosol	Both signs are clean, in-place, and readable
Guide	lines are available to staff	Collection area is cleaned and organized
All cu	rent staff have been trained and tested	Program rack cards are available
Tubsk	ids and lids are in good condition	Collection site is locked and secured after hours
•	vide comments on the above items that ho requested, please note date and method u	ave a cross (X). Also please list any items you need. sed so we can follow-up:
Promo Ma	terials can now be ordered online at https	://www.productcare.org/promotional-materials/
Depot:		City:
-	<please print=""></please>	<please print=""></please>
Tel:		Date:
-	<please print=""></please>	<please print=""></please>

Updated copies of the forms may be posted on the PCA website www.Productcare.org.

APPENDIX C.	EMERGENCY AND/OR INCIDENT REPORT FORM



PRODUCT CARE ASSOCIATION EMERGENCY and/or INCIDENT REPORT

Collection Site Name:				
Collection Site Location:				
Employee Name:				
Phone Number:				
Date of incident:		Time of incident:		
Instructions:	Check one of the following of Attach a separate form if yo	-	the appropriate information.	
SPILL?				
Spill in parking lot Type of surface spilled on:				
Spill in recep	otion area	Gravel		
Spill in other area: Asphalt				
Customer ca	aused spill	Concrete		
☐ Spill caused	chemical reaction	☐ Wood		
Chemicals ir	nvolved in reaction (if known):	:		
				
FIRE?				
Fire in parki	ng lot	Fire in other	r area:	
Fire in reception area		☐ Fire Departr	ment called	
Fire in aerosol paint tubkids			ishers used (if so, the unit(s)	
Fire in paint tubskids must be serviced			viced)	
PROPERTY DAM	IAGE?			
PCA Equipm	ent damaged	PCA drum d	amaged	
Tubskid dan	naged	Other prope	erty damaged:	

Describe in detail the incident or accident. This includes exposure to chemicals, smoke, chemical inhalation and bodily injuries, as well as property damage. If a spill occurred, what was spilled, and any other information that is important to this incident:						
Describe your response effort	t (what did you do?):					
Was staff wearing protective gear? Was anyone hurt?						
Yes	☐ Yes					
No		☐ No				
If yes, attach a copy of the WCB Form and Record to this report.						
What are your suggestions to	help prevent this incident	from happening in the futu	re?			
Phone and report the inciden information and email or fax			-			
Email:	BCopspaint@productcare	org.				
Emergency Telephone:	1.888.772.9772 (24 hours)				
Fax:	604.592.2982					
Employee Name:		Signature:				
Manager Name:	Signature:					

APPENDIX D.	BC PAINT COLLECTION SITE GUIDE	LINES QUIZ

			Print your nan	ne	Date	
<u>best</u> answer,	•	. If you d	o not know an answe		anual. There may be more than one correct answer to each qu it up in the manual. When you finish, give the quiz to the depo	
1. This progra	am is called the					
	t Care Stewards	hip Progra	m	b.	Recycling Program	
	ial Products Prog			d.	Provincial Waste Collection Program	
	s can help proted					
	ng products that			b.	Reducing the amount of products used and giving leftover	
	nment or using le				products to someone who can use them	
c. Cleanir	ng-up products sp	pilled outs	ide	d.	All of these	
3. Depot wor	kers are respons	sible for				
a. Taking	part in safety ins	structions		b.	Using work practices described in the instructions	
c. Report	ing conditions th	at may be	dangerous	d.	All of these	
4. An inspect	ion of the yard,	storage ro	om equipment and su	upplies	is required	
a. Once a	week			b.	Once a month	
c. Once a	year			d.	Only if there is a fire or spill	
			epted by the program	?		
	ercial or industria			b.	Leaking or poorly sealed containers	
c. Produc	ts in containers I	larger thar	n 20 litres	d.	All of these	
			oducts <u>are</u> accepted b	y this į	_	
	ne, diesel fuel an		!	b.	Pesticides, cosmetics and pet products	
c. Paint a	nd paint aerosol	S		d.	Cleaning products, solvents and insect repellents	
7. Hazards t	o be considere	ed when v	working with return	ed pr	oducts are	
a. Compi	ressed gas haza	ards		b.	Tripping & falling hazards	
c. Lifting	hazards			d.	All of these	
8. When a p	product is in a g	glass cont	ainer			
-	t be placed in a			b.	It must not be accepted	
	t be sealed in a			d.	It must immediately be placed in a tubskid	
		'	5		, .	
9. Aerosol p						
•	e dangerous if			b.	Could be dangerous in a fire	
c. Must b cage	oe placed in the	e tubskid	with the wire	d.	All of these	
10. In case (of a spill					
	ust act quickly	to contro	ol it	b.	You must inform the program headquarters	
	ust follow spill			d.	All of these	
When you ha	ve finished this c	nuiz give i	t to the depot operate	or for a	checking	
-			by the depot operation		arcoung.	
CORE:		DATE:	. ,		nager's Signature	
JJIL.		JAIL.				
	1			1		

ANSWERS TO QUIZ

This information is provided for the depot operator to check a completed quiz and discuss any misunderstandings that the worker may have.

- 1. This program is called the
 - a. Product Care Stewardship Program
- 2. Consumers can help protect our environment by
 - d. All of these
- **3.** Depot workers are responsible for
 - d. All of these
- 4. An inspection of the yard, storage room equipment and supplies is required
 - b. Once a month
- **5.** Which of these products are <u>not</u> accepted by the program?
 - d. All of these
- **6.** What of these leftover consumer products <u>are</u> accepted by this program?
 - c. Paint and paint aerosols
- 7. Hazards to be considered when working with returned products are
 - d. All of these
- 8. When a product is in a leaking or glass container
 - b. It must not be accepted
- 9. Aerosol paint cans are
 - d. All of these
- **10.** In case of a spill
 - d. All of these

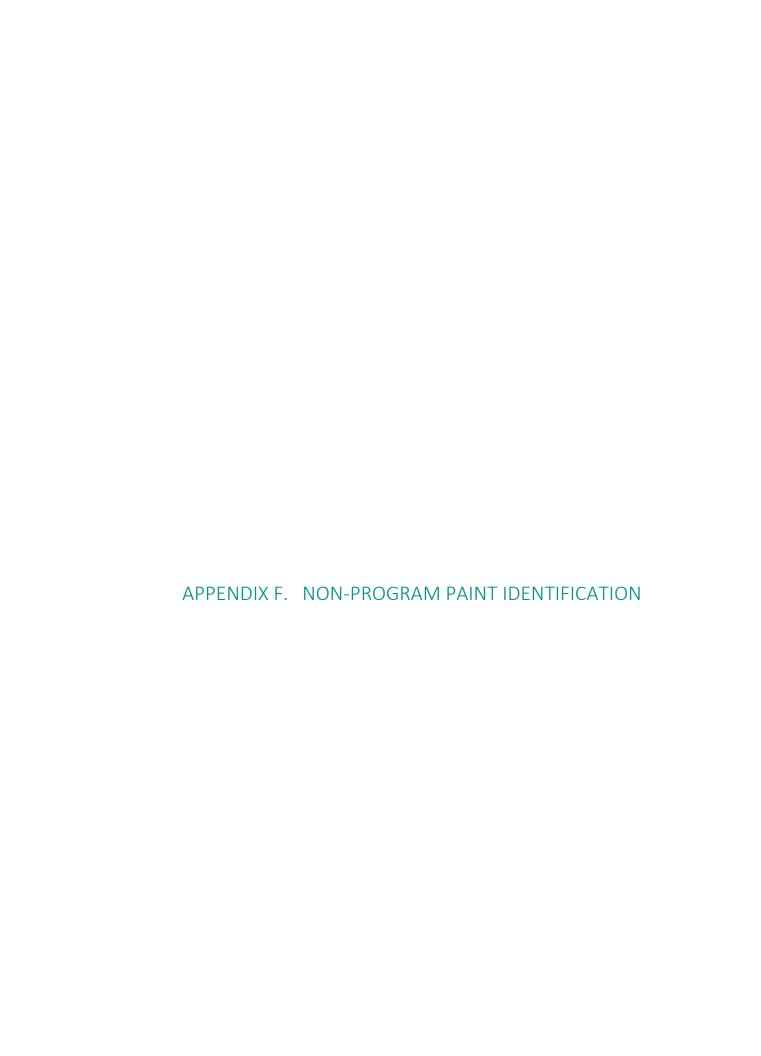
APPENDIX E.	BC PAINT COLLECTION SITE NOTIFICATION FORM	

BC PAINT COLLECTION SITE NOTIFICATION FORM

Site Name:	Phone Number
Address:	Contact name:
Please complete the below info	rmation depending on your change:
,	COLLECTION SITE NAME CHANGE
Previous collection site name:	
New collection site name:	
Is this a legal name change?	YES NO
Effective date of name change:	
Please not	e that a legal name change requires a new contract.
	COLLECTION SITE OWNERSHIP CHANGE
Previous collection site ownersh	nip:
New collection site ownership:	
Effective date of ownership cha	nge:
Please not	e that an ownership change requires a new contract.
D : 11 .: ': 1 .:	COLLECTION SITE LOCATION CHANGE
Previous collection site location	:
Reason for location change (ple	ase provide details):
New collection site location (thi	·
must notify the Ministry of the	
Phone number:	Contact name:
Effective date of location chang	e:
	COLLECTION SITE CLOSURE
Reason for closure: Financial	NOTES:
Lack of resources	
Selling business	
Lack of time	

	Other:		
		CHANGE QUESTIONS	
What co	mments do you have or		
What ca	n be improved with the	program(s) in the future?	
Would y	ou participate in the PC	A program(s) again? YES	NO NO
Other Co	omments:		
D i i .			
By Signir	ig this form, I verify tha	t no unreported spills have occurred at t	tnis site:
	<signature></signature>	<pri> <print name=""></print></pri>	<date></date>
Please se	end the completed for t	o:	
Email:	bcopspaint@produc	tcare.org	
Fax: Mail·	604.592.2982		

Mail: 7781 Vantage Way Delta, BC V4G 1A6





Roof tar, or repair

- Black in colour
- Often in caulking tubes



Roof membrane primer or adhesive

- Not a coating, but a preparation for repair
- Often an adhesive



Bitumen-based foundation coating

- Black in colour
- Look for wording: coal tar, black-top,



Roof tar, or repair

- Black in colour
- Often in caulking tubes



Bitumen-based driveway sealer

- Black in colour
- Look for wording: coal tar, black-top, asphalt



Bitumen-based sealer

- Black in colour
- Look for wording: coal tar, black-top,

asphalt



Automotive paint

- Non-aerosol
- May have car names (ex. Chevrolet orange)



Caulking tubes

Anything in a caulking tube is <u>NOT</u> a coating



asphalt



Automotive thinner and spray gun cleaner

- Flammable liquid (NOT accepted as Paint)
- Also known as gun wash



Cement

- Cement of any kind (mortar based or flammable)
- Trowel application or requirement to premix is a good indicator



Cleaners

Not a coating



Dryfall paint

- Meant for spray gun applications
- Painting ceilings or high areas without paint splatter



Cement colorants & tints

- Not coatings
- Additives of any type are not accepted



Adhesive

Not a coating

Wax and polishes

Not a coating



Cement/concrete additives

 Not coatings Additives of any type are not accepted



Colorants & tints

- Not coatings
- Additives of any type are not accepted



2 part floor coatings

• Industrial paint and epoxy adhesives often



2 part floor coatings

 Industrial paint and epoxy adhesives often require 2 parts, or a catalyst



Craft Paint

- Not architectural
- Non-aerosol
- Small containers or squeeze bottles



Drywall compound, drywall mud

Trowel on solid

require 2 parts, activator, curing agent, or a catalyst.



2 part coatings

• Industrial paint and epoxy adhesives often require 2 parts, or a catalyst



Fabric paint

- Not architectural
- Similar to craft paint.



Spackle

Trowel on solid

Not a coating



Wood filler

- Not a coating
- Spread on paste



Floor patch/floor leveller

- Trowel on solid
- Not a coating



Autobody Filler

- Automotive use
- Filler & not a coating

Not a coating



Wood putty

- Not a coating
- Trowel on paste



Stucco patch

- Pre-mixed acrylic mortar
- Not a paint



Fibreglass patch or repair

- Not a coating
- Often 2 part



Fibreglass resin/fibreglass patch or repair

- Not a coating
- 2 part (requires a catalyst)



Paint not in original containers

- Glass jars, household plastic containers
- Cannot be identified, no original label



Label is illegible

- Can has original label, but the information is obscured or faded.
- Cannot properly identify material



Antifouling paint

- Toxic marine paint
- Registered as a pesticide (PCP #)



Unlabelled cans

- Cannot be identified
- No original label



Label is mostly missing

- Can has original label, but key information is missing
- Cannot properly identify or sort material



Traffic paint

- Industrial material (not accepted)
- Used by road crews or warehouses to mark pathways







Line marking paint

- Industrial material (not accepted)
- Used by road crews or warehouses to mark pathways





Industrial Paint

- Look for the word "industrial" or "for industrial use"
- Other wording: pre-catalyzed, two component, Component A or B
- May be a "fast dry" or "speed dry" paint
- WHMIS/GHS labelling or TDG label a good indicator (still must say "industrial" on container)


























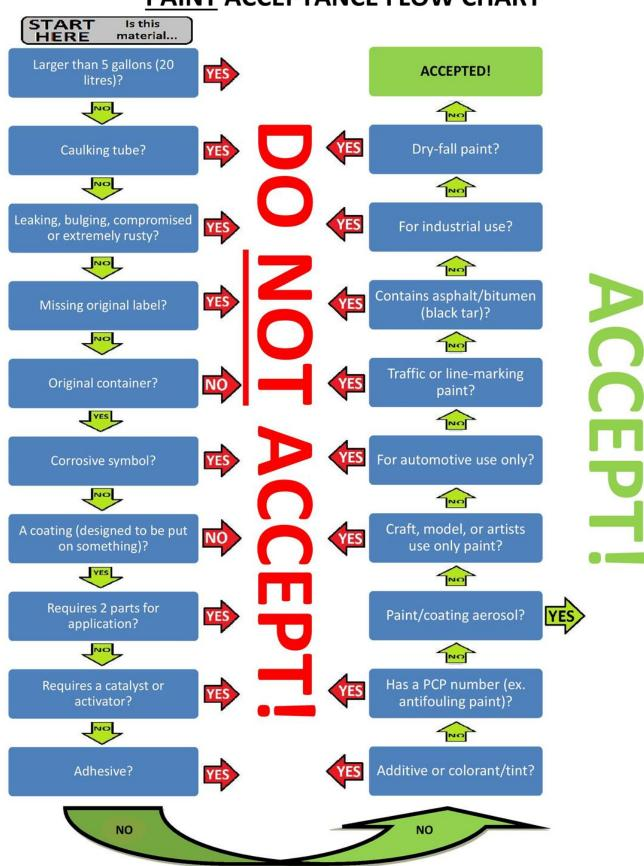


Industrial Paint

- Look for the word "industrial" or "for industrial use"
- Other wording: pre-catalyzed, two component, Component A or B
- May be a "fast dry" or "speed dry" paint
- WHMIS/GHS labelling or TDG label a good indicator (still must say "industrial" on container)



PAINT ACCEPTANCE FLOW CHART







Paint Pickup sheet

E-mail	BCdispatchpaint@productcare	.org				
Fax	604-592-2982					
Phone:						
Toll-free in BC:	1-888-772-9772 x 355					
Lower Mainland:	604-592-2972 x 355					
Today's Date:						
Depot Name:			•			
Depot Address:						
Depot Phone #:						
Contact Name:			-			
Product	Amount	Container	tubskid #'s			
Paint		Tubskid				
Aerosol		Tubskid / Drum				
ACIOSOI		Tubskid/Drum				
Supplies needed:						
- 3PP3						